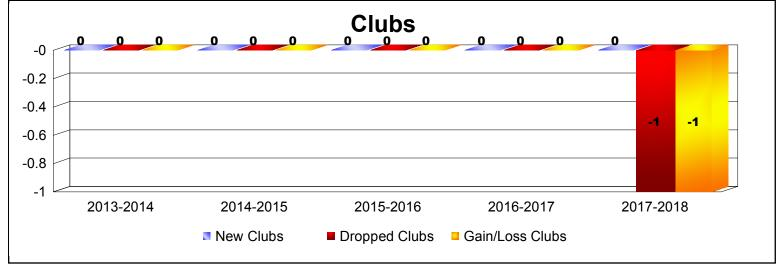
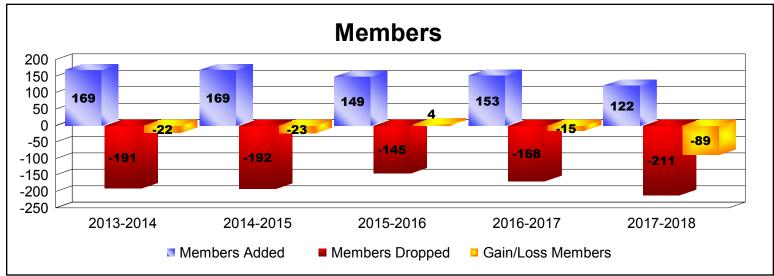
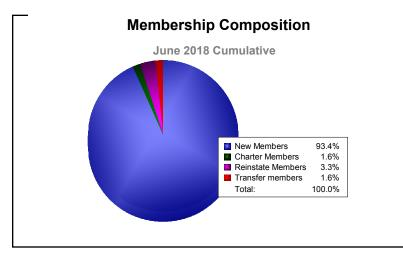
District 3 E

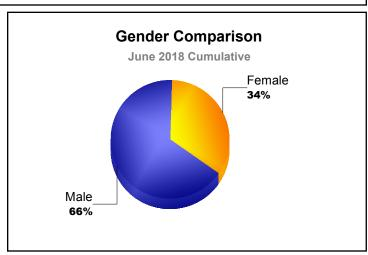
As of June 2018 Cumulative

Year	New Clubs	Dropped Clubs	Gain/ Loss Clubs	New Members	Charter Members	Reinstate Members	Transfer Members	Total Member Added	Total Members Dropped	Gain/ Loss Members
2013-2014	0	0	0	150	0	10	9	169	-191	-22
2014-2015	0	0	0	149	1	10	9	169	-192	-23
2015-2016	0	0	0	138	1	4	6	149	-145	4
2016-2017	0	0	0	141	0	3	9	153	-168	-15
2017-2018	0	-1	-1	114	2	4	2	122	-211	-89
Average	0	0	0	138	1	6	7	152	-181	-29









MBR0065 Page 1 of 1 8/27/2018 9:25:46AM